

Tissue Engineering: an overview

REGENERATIVE MEDICINE and TISSUE ENGINEERING





http://www.ndep.us/Building-Body-Parts

REGENERATIVE MEDICINE...Nature teaches





http://www.ndep.us/Building-Body-Parts

MEDICINA RIGENERATIVA

disciplina innovativa, che si propone di **riparare organi adulti danneggiati** con l'intento di restituire loro l'integrità strutturale e funzionale dell'organo sano

Il traguardo che la medicina rigenerativa si prefigge può essere raggiunto attraverso:

•<u>l'identificazione delle cellule</u> che meglio di altre possono sostituire le cellule colpite dalla malattia, come per esempio le cellule staminali;

•<u>la ricostruzione del microambiente</u>più adatto capace di ospitare e istruire le cellule rigeneranti (ingegneria dei tessuti)

Branca della medicina rigenerativa.

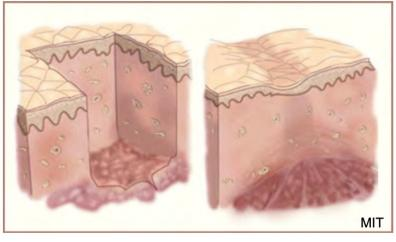
TISSUE ENGINEERING

È un settore terapeutico interdisciplinare che si riferisce alla pratica di combinare scaffold, cellule e molecole biologicamente attive (assemblare costrutti funzionali) al fine di ricostruire tessuti danneggiati o interi organi.

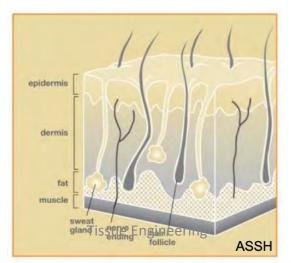


Repair vs regeneration

<u>Repair</u> = reestablishing lost or damaged tissue to *retain continuity*



<u>**Regeneration</u>** = replacement of lost or damaged tissue with an exact copy so that *morphology and function are restored*</u>



landmark study from 1997 that helped launched the field



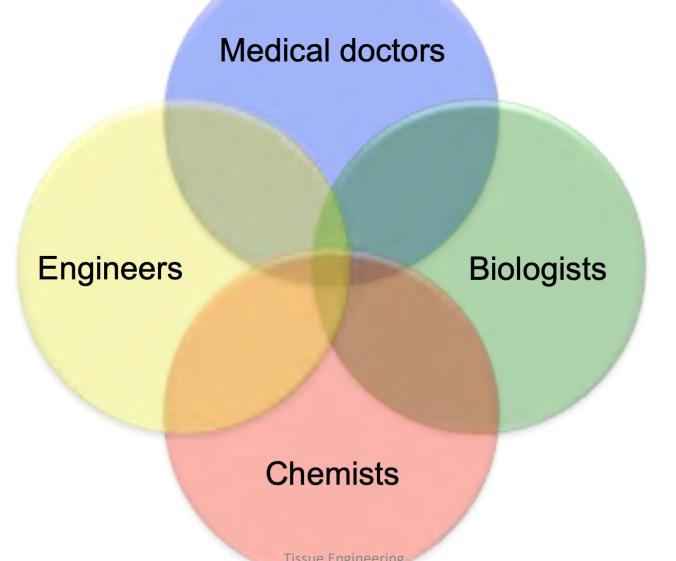
Tissue Engineering is...

"an interdisciplinary field that applies the principles of engineering and life sciences towards the development of biological substitutes that restore, maintain, or improve tissue function or a whole organ"

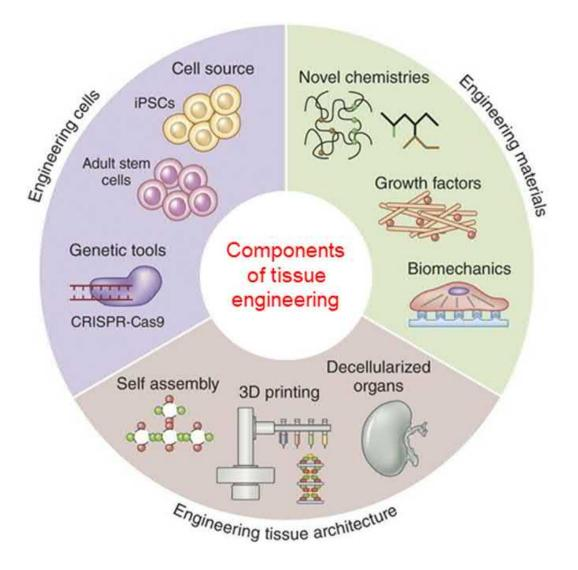
Langer and Vacanti, Science 1993

Interdisciplinary study involving materials science, chemistry, biology, and medicine

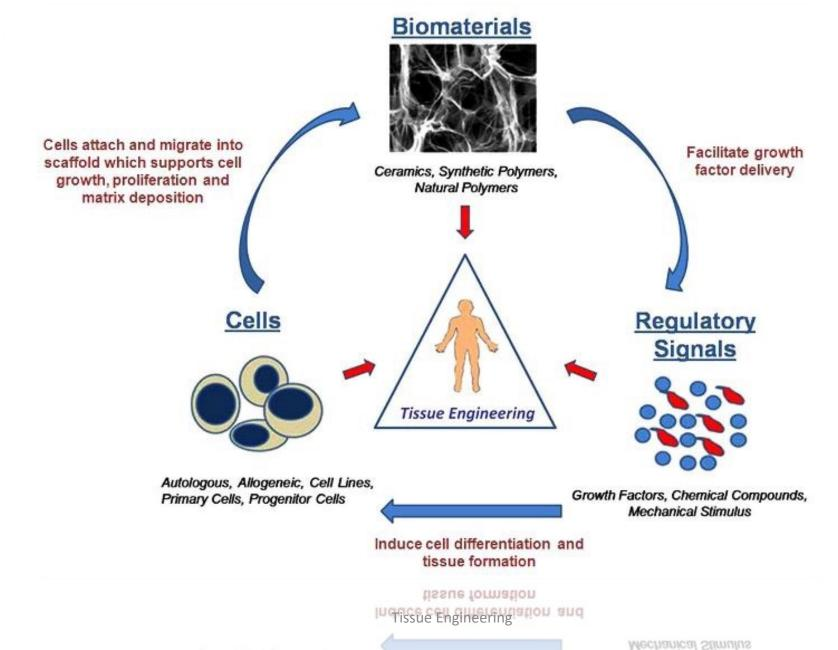
Tissue engineering is multidisciplinary by necessity



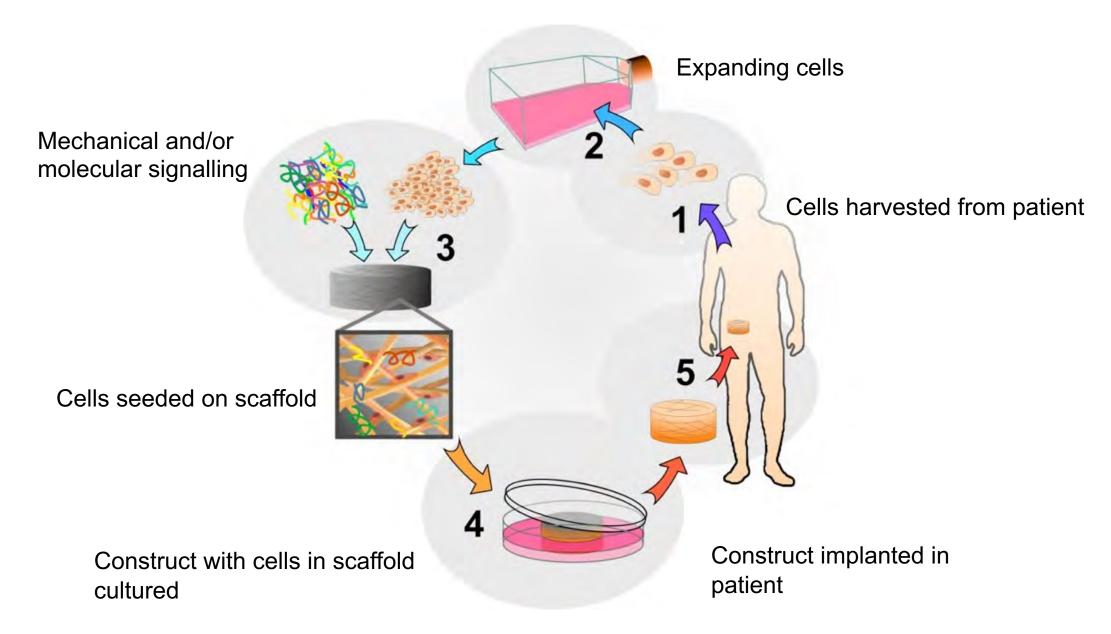
The tissue engineering paradigm

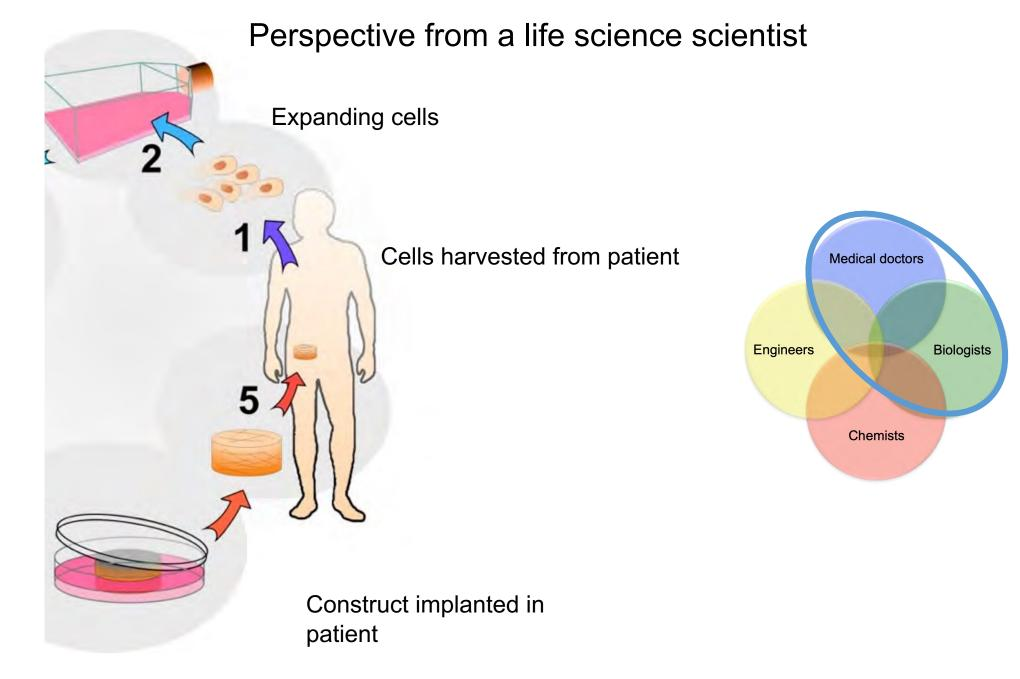


Tissue engineering

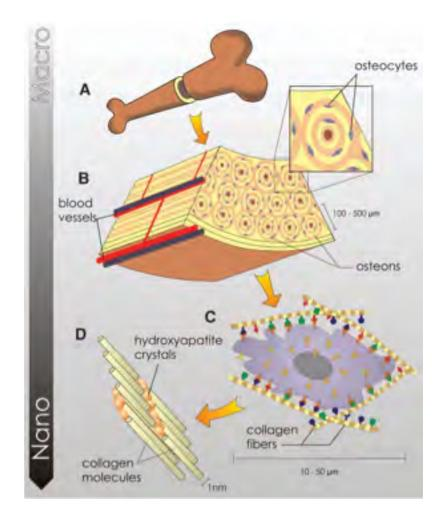


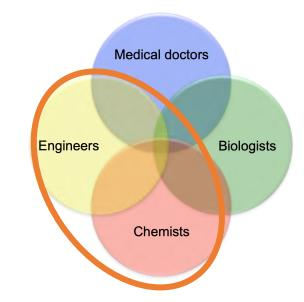
LECTURE 1





Perspective from a materials scientist



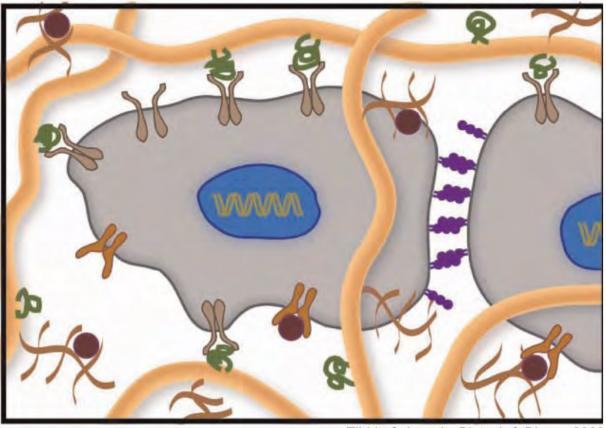


look at biological tissues as materials

Can we create biomaterials to stimulate regeneration? Mechanical and/or molecular signalling

Cells seeded on scaffold

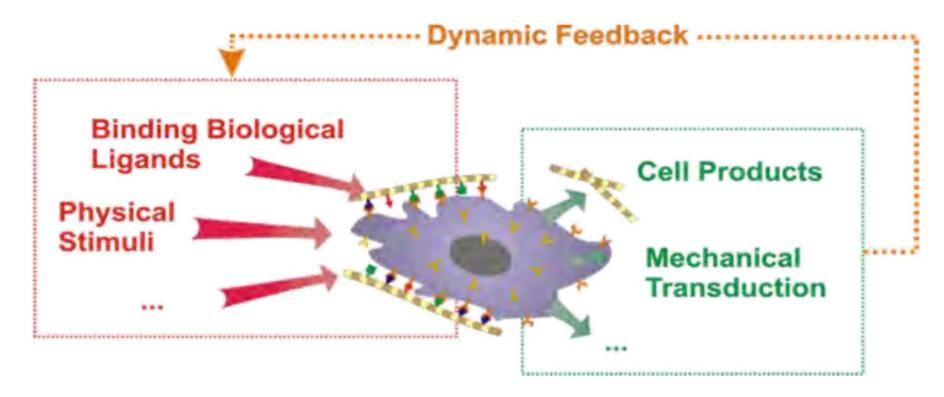
Extracellular matrix (ECM): home for cells



Tibbitt & Anseth, Biotech & Bioeng 2009

- •• composed of many cross-linked proteins and biopolymers
- provides mechanical support
- regulates biological functions such as cell adhesion, proliferation, migration, differentiation, etc.

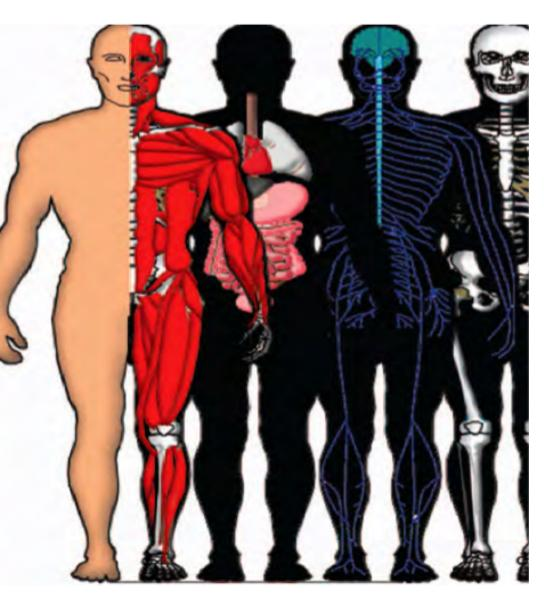
Designing materials to mimic ECM to regenerate tissues



- take what we learn from nature to create biomimetic materials that can "jumpstart" regeneration
- apply principles and techniques from *materials science and engineering* to design systems and help understand biological processes

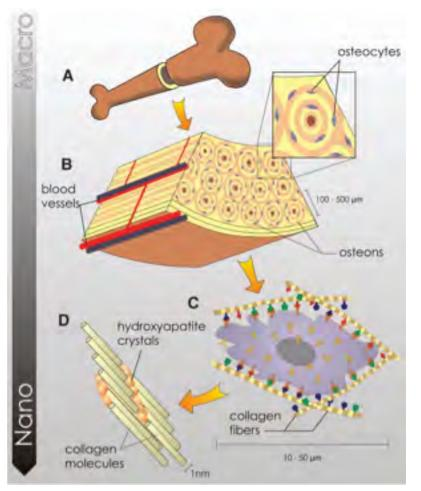
Can we mimic the ECM of biological tissues to *direct the body to heal itself*?

Tailoring biomaterials to the specific tissue



- •• tissue type
- •• biochemical and mechanical functions
- •• size and scale of defect
- •• age of the patient
- •• disease conditions
- •• etc...

Biological tissues are complex



tissue composition and organization leads to biological function

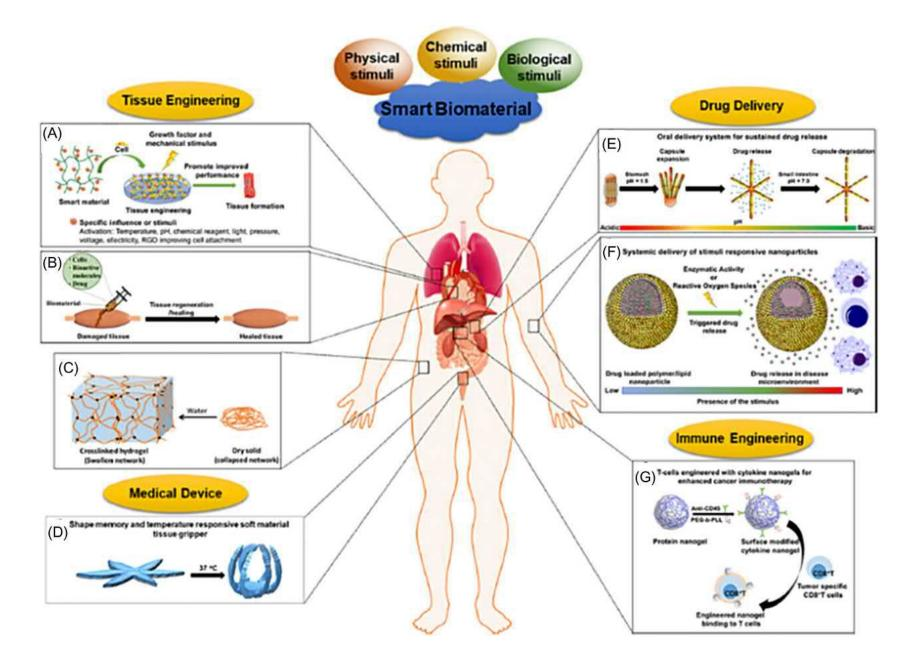
Can we design synthetic biomaterials that *regenerate functional native-like tissues*?

TISSUE ENGINEERING: Regulatory signals

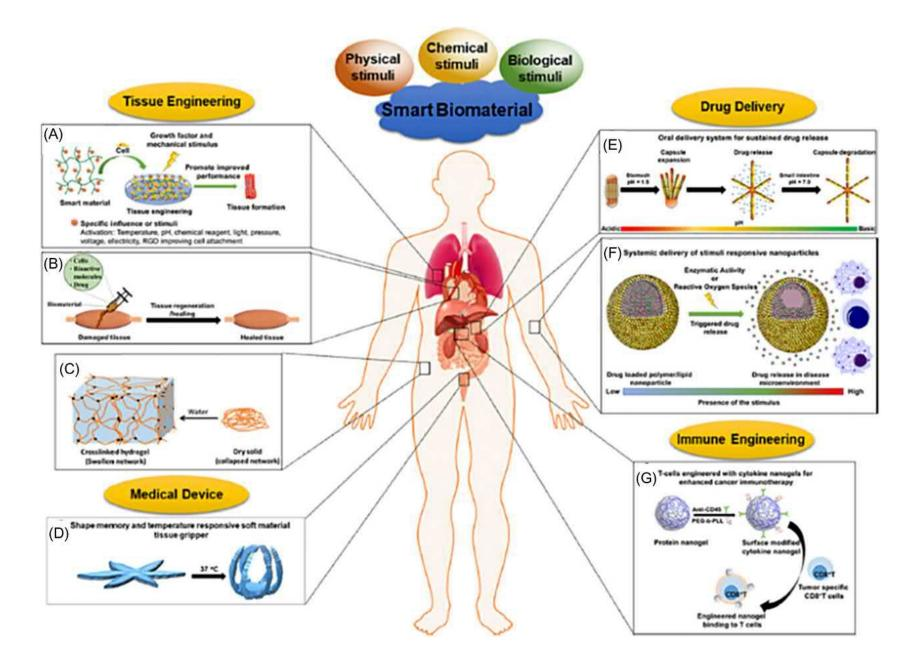
GROWTH AND DIFFERENTIATION FACTORS

Growth Factor	Most representative function
Platelet-derived growth factor	Chemotaxis, inducing cells to migrate to the wound bed.1
Transforming growth factor-β	Cell proliferation inhibition, increase in synthesis of extracellular matrix and inhibi- tion of its degradation; it favors neutrophil and monocyte chemotaxis, ⁶ although its specific action also depends on the cell environment.
Bone morphogenetic proteins	Repair of epidermis in more superficial layers of skin and inhibition of keratinocyte proliferation in deeper layers. ⁶⁵
Fibroblast growth factor	Mitogenic for endothelial cells, fibroblasts, chondroblasts, and osteoblasts ⁷ ; it favors angiogenesis.
Epidermal growth factor	Proliferation and mobility of fibroblasts and keratinocytes.66
Vascular endothelial growth factor	Angiogenesis and increase in capillary permeability.67
Insulin-like growth factor	Favoring reepithelization and production of granulation tissue. ³⁰
Interleukins	General proinflammatory function, regulation of immunological cell growth and/or differentiation. ⁶⁸

57



Kowlaski PS, Bhattacharya C, Afewerki S, Langer R. Smart biomaterials: recent advances and future directions. ACS Biomater Sci Eng 2018;4(11):380917



Kowlaski PS, Bhattacharya C, Afewerki S, Langer R. Smart biomaterials: recent advances and future directions. ACS Biomater Sci Eng 2018;4(11):380917

THE LONG WAY TO GO

