OECD.org (http://oecd.org/)		
Data		
Publications (http://www.oecd-ilibrary.org/)		
More sites		()
News		()
Job vacancies (http://oecd.org/careers/)		
Data (/)	> ()Français (/fr/inequality/inegalite-de-revenu.htm)	Q
Search for OECD data	Q	
OECD Data (/)		

# Income inequality

#### **Related topics**

iii Society (/society.htm)

Income is defined as household disposable income in a particular year. It consists of earnings, self-employment and capital income and public cash transfers; income taxes and social security contributions paid by households are deducted. The income of the household is

> More ...

#### Latest publication

In It Together: Why Less Inequality Benefits All

PUBLICATION (2015)

(https://doi.org/10.1787/9789264235120-en)

#### **Indicators**

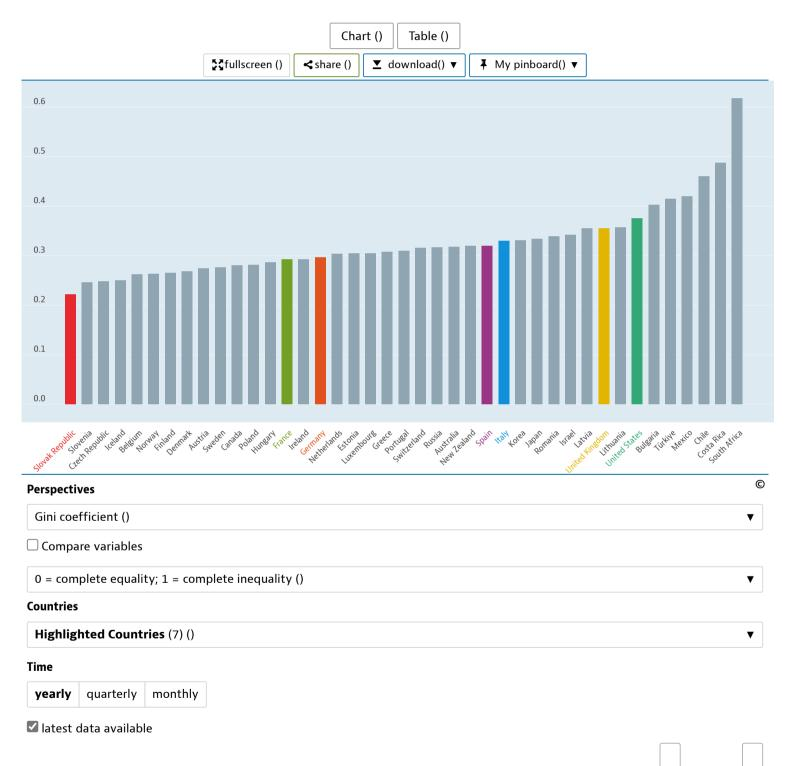
- Income inequality
- > Poverty rate (/inequality/poverty-rate.htm#indicator-chart)
- > Poverty gap (/inequality/poverty-gap.htm#indicator-chart)
- > Discriminatory family code (/inequality/discriminatory-family-code.htm#indicator-chart)
- > Violence against women (/inequality/violence-against-women.htm#indicator-chart)

- Women in politics (/inequality/women-in-politics.htm#indicator-chart)
- Social Institutions and Gender (/inequality/social-institutions-and-gender.htm#indicator-chart)
- > Housing overcrowding (/inequality/housing-overcrowding.htm#indicator-chart)

# Income inequality

Gini coefficient, 0 = complete equality; 1 = complete inequality, 2021 or latest available

Source: Income distribution



**〈** ()

2017 - 2021

> ()

# Definition of Income inequality

Income is defined as household disposable income in a particular year. It consists of earnings, self-employment and capital income and public cash transfers; income taxes and social security contributions paid by households are deducted. The income of the household is

> More ...

#### **Citation**

Please cite this indicator as follows:

OECD (2022), Income inequality (indicator). doi: 10.1787/459aa7f1-en (Accessed on 07 November 2022)

#### **Related publications**

■ How's Life?

PUBLICATION (2020)

(https://doi.org/10.1787/23089679)

Society at a Glance

PUBLICATION (2019)

(https://doi.org/10.1787/19991290)

■ Growing Unequal?

PUBLICATION (2008)

(https://doi.org/10.1787/9789264044197-en)

#### Source database

■ Income distribution

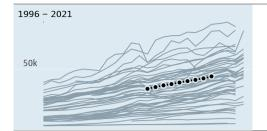
DATABASE OECD Social and Welfare Statistics (https://doi.org/10.1787/data-00654-en)

Data warehouse

DATABASE OECD.Stat

(https://doi.org/10.1787/data-00900-en)

## Further indicators related to Inequality



**⊕** 👯 () 💌 () << ()

#### Gross national income

INDICATOR

(/natincome/gross-national-income.htm)

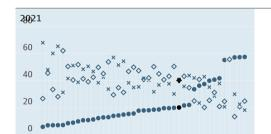


**⊕** 器() ¥ () < ()

# Household disposable income

INDICATOR

(/hha/household-disposable-income.htm)



### Adult education level

**INDICATOR** 

(/eduatt/adult-education-level.htm)



**●** \$\$ () **▼** () **<** ()

Employment rate

INDICATOR

(/emp/employment-rate.htm)

Further publications	related to Inequality	
How's Life?  PUBLICATION (2020)  (https://doi.org/10.1787/2	23089679)	
Society at a Gland PUBLICATION (2019) (https://doi.org/10.1787/2		
Closing the Gend PUBLICATION (2012) (https://doi.org/10.1787/9		
Data (/)	Catalogue of OECD Indicators (/searchresults/? r=+f/type/indicators)	Better Life Index Contact Us (http://www.oecdbetterlifeindex.org) (http://www.oecd.org/contact/)
		Terms & Conditions (http://www.oecd.org/termsandconditions/)
© Organisation for Economic Co-operation and Development		Privacy Policy (http://www.oecd.org/privacy/)
Follow us (More platforms):	(http://www.oecd.org/social-media/)	